Reserve Study Level III

Prepared for Crofton at Village Green Div 29, 30 & 40

2023 - 2024 Fiscal Year



Prepared by CEDCORE, LLC Version 1 © 2023 CEDCORE, LLC



Contents

1. Executive Summary

1.1 Table 1 - Component List

- 2. Financial Analysis
 - 2.1 Figure 1 Reserve Fund Ending Balance vs Fully Funded Balance
 - 2.2 Figure 2 Reserve Fund Ending Balance vs Reserve Expenses
 - 2.3 Figure 3 Percent Funded Comparison
 - 2.4 Figure 4 Reserve Contribution Comparison
 - 2.5 Funding Plan 30 Year Reserve Fund Projections
 - 2.5.1 Current Funding Plan
 - 2.5.2 Baseline Funding Plan
 - 2.5.3 Full Funding Plan
 - 2.6 Funding Plan Cash Flow Projections
- 3. Physical Analysis
 - 3.1 Table 2 Component Funding Basis
 - 3.2 Table 3 Component Metrics
 - 3.3 Component Details
- 4. How to Read Your Reserve Study
 - 4.1 About Reserve Studies
 - 4.2 Reserve Study Levels
 - 4.3 Percent Funded
 - 4.4 Reserve Funding Plans & Goals
 - 4.5 Reserve Contributions
 - 4.6 Reserve Components
 - 4.7 Implementing Your Reserve Study
- 5. Supplemental Report Information
 - 5.1 Definitions
 - 5.2 Table 4 RCW Required Information & Location
 - 5.3 Reserve Study Disclosure



		each e bailinnaí y		
	F	Report Details		
Association Name:	Crofton at Village Gre	een Div 29, 30 & 40		
Location:	Issaquah, WA	Number of Units:	47	
Physical Description	Townhouse	Site Visit Date:	N/A	
Level of Service:	Level III			
Report Period:	FY 2023 - 2024	Projection Period:	2024 - 2053	
Reserve Account Snap Sh	not July 1, 2023			
Projected Reserve Baland	ce:			\$744,898
Fully Funded Reserve Ba	lance:			\$1,261,674
Percent Funded:				59 %
Reserve Surplus or (-) De	ficit Per Unit:			(\$10,995)
Current Monthly Reserve	e Fund Contribution:			\$10,108
Interest Rate				1.00 %
Inflation Rate				3.00 %
2023 - 2024 Reserve Con	tribution Requirements	(based on the above position)		
Full Funding	Monthly Reserve Cor	itribution:		\$11,950
	Monthly Reserve Cor	tribution Per Unit (Average):		\$254
	Special Assessment R	equired for this Plan:		\$0
Baseline Funding	Monthly Reserve Cor	itribution:		\$3,530
	Monthly Reserve Cor	tribution Per Unit (Average):		\$75
	Special Assessment R	equired for this Plan:		\$0

1. Executive Summary

Based upon the budget and maintenance practices of the association we have used a funding threshold of \$1,000. Expenses below \$1,000 are not funded within this report and best treated as a maintenance expense. We have included comments within the Component Analysis Section of this report.

The projected reserve fund balance is estimated based on the current reserve fund balance adding any remaining budgeted contributions and subtracting any planned projects to be completed prior to the end of the fiscal year.

The Association will need to increase contributions by \$39.19 average per Unit per month to get onto the path to becoming Fully Funded.



1.1 Table 1 - Component List

29 Guardrail: Metal, Replace 100 Linear Feet \$9,450 50 32 29 Guardrail: Wood, Replace 1,170 Linear Feet \$67,600 25 7 29 Guardrail: Wood, Replace 1,170 Linear Feet \$47,300 25 7 29 Guardrail: Seplacement 5,000 Linear Feet \$47,300 20 13 29 Irrigation Controllers: Repair/Replace 1 Allowance \$3,150 3 1 29 Landscaping: Refurbish 1 Allowance \$2,100 20 0 29 Mailbox Cluster: Replace Unfunded, not Association responsibility 25 7 29 Roof: Cleaning 37,400 Square Feet \$14,500 3 0 29 Sidog: Replace/Repair 37,400 Square Feet \$22,000 25 7 29 Siding: Repair 79,900 Square Feet \$22,000 10 1 29 Siding: Repair 79,900 Square Feet \$22,000 10 1 29 Siding: Repair 79,900 Square Feet \$22,000 10 1 29 Siding: Repair 800 Square Feet \$21,000 10 1 29 Siding: Repair 800 Square Feet \$21,000	Component	Quantity	Current Cost	UL	RUL
29 Decks, Composite, (Newer): Replace 660 Square Feet \$32,600 25 7 29 Decks, Composite, (Older): Replace 2,190 Square Feet \$108,000 25 7 29 Drain Lines: Clean & Inspect Unfunded, operating expense 25 7 29 Electrical Unfunded, not Association responsibility 5 7 29 Fire Suppression System: Refurbish Unfunded, not Association responsibility 5 3 29 Guardrail: Metal, Replace 100 Linear Feet \$9,450 50 32 29 Guardrail: Metal, Replace 100 Linear Feet \$47,300 25 7 29 Guardrail: Mood, Replace 1,170 Linear Feet \$47,300 25 7 29 Guardrail: Mood, Replace 1 Allowance \$3,150 3 1 29 Landscaping: Refurbish 1 Allowance \$2,100 2 0 29 Mailbox Cluster: Replace Unfunded, not Association responsibility 29 29 29 3 0 29 Roof: Replace / Replace Unfunded, not Association responsibility 3 0 0 29 Roof: Replace / Replace 17,000 Square Feet \$24,000 50 3	29 Concrete Patios & Porches: Repairs	Unfunded, no predictable expect	ation of expense		
29 Decks, Composite, (Older): Replace 29 Decks, Composite, (Older): Replace 29 Electrical 29 Fire Alarm: Replacement 29 Fire Suppression System: Refurbish 29 Guardrail: Metal, Replace 29 Guardrail: Metal, Replace 20 Guardrail: Metal, Replace 29 Guardrail: Metal, Replace 20 Guardrail: Modal, Replace 20 Guardrail: Modal, Replace 20 Guardrail: Metal, Replace 20 Guardrail: Metal, Replace 20 Guardrail: Metal, Replace 20 Guardrail: Modal, not Association responsibility 20 Plumbing System 20 Finding 20 Roof: Replace/Repair 20 Roof: Cleaning 20 Roof: Replace/Repair 20 Sliding: Replard, Replace 20 Sliding: Replard 20 Table 20 Sliding: Replard 20 Table 20 Sliding: Replard 20 Sl	29 Concrete: Repairs	1 Allowance	\$2,100	5	0
29 Drain Lines: Clean & Inspect 29 Drain Lines: Clean & Inspect 29 Electrical Unfunded, operating expense 29 Electrical Unfunded, not Association responsibility 29 Fire Alarm: Replacement Unfunded, not Association responsibility 29 Garage Doors: Metal, Replace Unfunded, not Association responsibility 29 Garage Doors: Metal, Replace Unfunded, not Association responsibility 29 Garage Doors: Metal, Replace Unfunded, not Association responsibility 29 Garage Doors: Metal, Replace Unfunded, not Association responsibility 29 Garage Doors: Metal, Replace Unfunded, not Association responsibility 29 Garage Doors: Metal, Replace 100 Linear Feet \$9,450 50 32 Guardrail: Wood, Replace 1,170 Linear Feet \$47,300 25 7 29 Gutters & Downspouts: Replar/Replace 3 Fach \$1,700 Linear Feet \$47,300 20 13 29 Irrigation Controllers: Replar/Replace 1 Allowance \$3,150 3 1 29 Landscaping: Refurbish Unfunded, not Association responsibility 29 Roof: Cleaning 37,400 Square Feet \$14,500 30 29 Roof: Replace/Replar 37,400 Square Feet \$22,000 25 7 29 Siding: Replart, Replace Unfunded, not Association responsibility 29 Roof: Cleaning 37,400 Square Feet \$22,000 30 31 29 Siding: Replart, Replace Unfunded, not Association responsibility 29 Siding: Replart 30 Square Feet \$2,010,00 50 34 29 Siding: Replart 30 Square Feet \$2,000 20 30 31 32 Siding: Replart 30 Square Feet \$2,000 20 30 30 30 Square Feet \$2,000 30 30 30 30 Square Feet \$2,000 30 30 30 30 Square Feet \$2,000 30 30 30 30 30 Square Feet \$2,000 30 30 30 30 30 30 30 30 30 30 30 30	29 Decks, Composite, (Newer): Replace	660 Square Feet	\$32,600	25	14
29 Electrical Unfunded due to unpredictable nature of component 29 Fire Alarm: Replacement Unfunded, not Association responsibility Velocitation responsibility 29 Garage Doors: Metal, Replace Unfunded, not Association responsibility Velocitation responsibility 29 Guardrail: Metal, Replace Unfunded, not Association responsibility Velocitation responsibility 29 Guardrail: Metal, Replace 1,170 Linear Feet \$9,450 50 32 20 Guardrail: Wood, Replace 1,170 Linear Feet \$67,600 25 7 29 Iurigation Controllers: Repair/Replace 5,000 Linear Feet \$47,300 20 13 29 Irrigation Controllers: Repair/Replace 1 Allowance \$3,150 3 1 29 Landscaping: Refurbish 1 Allowance \$2,100 20 0 29 Nonf: Cleaning 37,400 Square Feet \$14,500 3 0 29 Siding: Replace/Repair 79,900 Square Feet \$2,100,00 50 34 29 Siding: Repair 79,900 Square Feet \$2,100,00 50 34 29 Siding: Repair 800 Square Feet \$2,100,00 50 34 29 Siding: Repair 1 Allowance <td>29 Decks, Composite, (Older): Replace</td> <td>2,190 Square Feet</td> <td>\$108,000</td> <td>25</td> <td>7</td>	29 Decks, Composite, (Older): Replace	2,190 Square Feet	\$108,000	25	7
29 Fire Alarm: Replacement Unfunded, not Association responsibility 29 Fire Suppression System: Refurbish Unfunded, not Association responsibility 29 Garage Doors: Metal, Replace Unfunded, not Association responsibility 29 Guardrail: Metal, Replace 100 Linear Feet \$9,450 50 32 29 Guardrail: Motal, Replace 1,170 Linear Feet \$67,600 25 7 29 Guardrail: Wood, Replace 1,170 Linear Feet \$47,300 25 7 29 Guardrail: Wood, Replace 3 Each \$17,600 20 13 29 Irrigation Controllers: Repair/Replace 3 Each \$17,600 20 13 29 Irrigation System: Repair/Replace 1 Allowance \$3,150 3 1 29 Landscaping: Refurbish 1 Allowance \$2,100 2 0 29 Mailbox Cluster: Replace Unfunded, not Association responsibility 29 29 20 20 29 Roof: Replace/Repair 37,400 Square Feet \$14,500 3 0 0 29 Siding: Hardiplank, Replace Unfunded due to unpredictable nature of component 29 20 3 4 29 Siding: Repair 79,	29 Drain Lines: Clean & Inspect	Unfunded, operating expense			
29 Fire Suppression System: Refurbish Unfunded, not Association responsibility 29 Garage Doors: Metal, Replace Unfunded, not Association responsibility 29 Guardrail: Metal, Replace 100 Linear Feet \$9,450 50 32 29 Guardrail: Metal, Replace 1,170 Linear Feet \$67,600 25 7 29 Gutters & Downspouts: Replacement 5,000 Linear Feet \$47,300 25 7 29 Irrigation Controllers: Repair/Replace 3 Each \$17,600 20 13 29 Irrigation System: Repair/Replace 1 Allowance \$3,150 3 1 29 Landscaping: Refurbish 1 Allowance \$2,100 2 0 29 Mailbox Cluster: Replace Unfunded, not Association responsibility 29 29 3 0 29 Roof: Cleaning 37,400 Square Feet \$14,500 3 0 29 Side Sewers: Repair/Replace Unfunded due to unpredictable nature of component 29 29 Siding: Repair 79,900 Square Feet \$21,000 50 34 29 Siding: Repair 800 Square Feet \$21,000 10 1 29 Siding: Repair 1 Allowance \$2,100	29 Electrical	Unfunded due to unpredictable i	nature of component		
29 Garage Doors: Metal, Replace Unfunded, not Association responsibility 50 32 29 Guardrail: Metal, Replace 100 Linear Feet \$9,450 50 32 29 Guardrail: Mod, Replace 1,170 Linear Feet \$67,600 25 7 29 Gutters & Downspouts: Replacement 5,000 Linear Feet \$47,300 25 7 29 Irrigation Controllers: Repair/Replace 3 Each \$17,600 20 13 29 Irrigation System: Repair/Replace 1 Allowance \$3,150 3 1 29 Landscaping: Refurbish 1 Allowance \$2,100 2 0 29 Mailbox Cluster: Replace Unfunded, not Association responsibility 2 0 29 Roof: Cleaning 37,400 Square Feet \$14,500 3 0 29 Roof: Replace/Repair 37,400 Square Feet \$2,010,000 50 34 29 Siding: Hardiplank, Replace 79,900 Square Feet \$2,010,000 50 34 29 Siding: Repair 800 Square Feet \$2,010,000 50 34 29 Siding: Repair 800 Square Feet \$2,010,000 10 1 29 Siding: Repair 1 All	29 Fire Alarm: Replacement	Unfunded, not Association respo	nsibility		
29 Guardrail: Metal, Replace 100 Linear Feet \$9,450 50 32 29 Guardrail: Wood, Replace 1,170 Linear Feet \$67,600 25 7 29 Gutters & Downspouts: Replacement 5,000 Linear Feet \$47,300 20 13 29 Irrigation Controllers: Repair/Replace 3 Each \$17,600 20 13 29 Irrigation System: Repair/Replace 1 Allowance \$3,150 3 1 29 Jandscaping: Refurbish 1 Allowance \$2,100 2 0 29 Mailbox Cluster: Replace Unfunded, not Association responsibility 2 0 29 Roof: Cleaning 37,400 Square Feet \$14,500 3 0 29 Roof: Replace/Repair 37,400 Square Feet \$22,000 25 7 29 Siding: Repair/Replace Unfunded due to unpredictable nature of component 29 32 34 29 Siding: Repair 79,900 Square Feet \$2,010,000 50 34 29 Siding: Repair 800 Square Feet \$2,010,000 1 29 Siding: Repair 1 Allowance \$2,000 10 1 29 Siding: Repair 1 Allowance <td< td=""><td>29 Fire Suppression System: Refurbish</td><td>Unfunded, not Association respo</td><td>nsibility</td><td></td><td></td></td<>	29 Fire Suppression System: Refurbish	Unfunded, not Association respo	nsibility		
29 Guardrail: Wood, Replace 1,170 Linear Feet \$67,600 25 7 29 Gutters & Downspouts: Replacement 5,000 Linear Feet \$47,300 25 7 29 Irrigation Controllers: Repair/Replace 3 Each \$17,600 20 13 29 Irrigation System: Repair/Replace 1 Allowance \$3,150 3 1 29 Landscaping: Refurbish 1 Allowance \$2,2100 2 0 29 Mailbox Cluster: Replace Unfunded, not Association responsibility 2 2 29 Norif Cleaning 37,400 Square Feet \$14,500 3 0 29 Roof: Replace/Repair 37,400 Square Feet \$22,000 25 7 29 Side Sewers: Repair/Replace Unfunded due to unpredictable nature of component 2 2 3 3 1 29 Siding: Repaint 79,900 Square Feet \$22,000 20 3 3 1 29 Siding: Repaint 79,900 Square Feet \$21,000 50 34 3 3 1 29 Siding: Repaint 1 Allowance \$21,000 10 1 1 3 3 3 3 3 <td>29 Garage Doors: Metal, Replace</td> <td>Unfunded, not Association respo</td> <td>nsibility</td> <td></td> <td></td>	29 Garage Doors: Metal, Replace	Unfunded, not Association respo	nsibility		
29 Gutters & Downspouts: Replacement 5,000 Linear Feet \$47,300 25 7 29 Irrigation Controllers: Repair/Replace 3 Each \$17,600 20 13 29 Irrigation System: Repair/Replace 1 Allowance \$3,150 3 1 29 Landscaping: Refurbish 1 Allowance \$2,100 20 0 29 Mailbox Cluster: Replace Unfunded, not Association responsibility 25 0 29 Roof: Cleaning 37,400 Square Feet \$14,500 3 0 29 Sido: Replace/Repair 37,400 Square Feet \$22,000 25 7 29 Sidie: Repair/Replace Unfunded due to unpredictable nature of component 25 7 29 Sidie: Repair 79,900 Square Feet \$22,000 25 7 29 Siding: Repair 800 Square Feet \$22,000 10 1 29 Siding: Repair 800 Square Feet \$21,000 10 1 29 Siding: Repair 800 Square Feet \$21,000 10 1 29 Siding: Repair 1 Allowance \$1,050 5 3 29 Siding: Repair 1 Allowance \$2,100 0	29 Guardrail: Metal, Replace	100 Linear Feet	\$9,450	50	32
29 Irrigation Controllers: Repair/Replace 3 Each \$17,600 20 13 29 Irrigation System: Repair/Replace 1 Allowance \$3,150 3 1 29 Landscaping: Refurbish 1 Allowance \$2,100 2 0 29 Mailbox Cluster: Replace Unfunded, not Association responsibility 2 0 29 Noof: Cleaning 37,400 Square Feet \$14,500 3 0 29 Sido: Replace/Repair 37,400 Square Feet \$24,000 25 7 29 Sido: Replace/Repair 37,400 Square Feet \$22,010,000 50 34 29 Siding: Hardiplank, Replace Unfunded, not Association responsibility 1 1 29 Siding: Repaint 79,900 Square Feet \$2,010,000 50 34 29 Siding: Repaint 79,900 Square Feet \$21,000 10 1 29 Siding: Repair 800 Square Feet \$21,000 10 1 29 Siding: Repair 1 Allowance \$2,100 10 1 29 Siding: Repair 1 Allowance \$2,100 10 1 29 Siding: Repair 1 Allowance \$2,100 10 <td< td=""><td>29 Guardrail: Wood, Replace</td><td>1,170 Linear Feet</td><td>\$67,600</td><td>25</td><td>7</td></td<>	29 Guardrail: Wood, Replace	1,170 Linear Feet	\$67,600	25	7
29 Irrigation System: Repair/Replace1 Allowance\$3,1503129 Landscaping: Refurbish1 Allowance\$2,1002029 Mailbox Cluster: ReplaceUnfunded, not Association responsibility2029 Plumbing SystemUnfunded, not Association responsibility3029 Roof: Cleaning37,400 Square Feet\$14,5003029 Side Sewers: Repair/ReplaceUnfunded due to unpredictable nature of component2729 Siding: Hardiplank, Replace79,900 Square Feet\$2,000503429 Siding: Repaint79,900 Square Feet\$2,000503429 Siding: Repair800 Square Feet\$2,10010129 Siding: Repair800 Square Feet\$2,10010129 Siding: Repair800 Square Feet\$2,10050329 Siding Glass Doors: ReplaceUnfunded, not Association responsibility1129 Stairs: Repair1 Allowance\$1,0505329 Trees: Trimming1 Allowance\$2,10010129 Trelis720 Square Feet\$7,56010529 Water Lines: Repair/ReplaceUnfunded due to unpredictable nature of component529 Windows: ReplaceUnfunded, not Association responsibility529 Windows: ReplaceUnfunded, not Association responsibility529 Windows: ReplaceUnfunded, not Association responsibility529 Windows: ReplaceUnfunded, not Association responsibility5<	29 Gutters & Downspouts: Replacement	5,000 Linear Feet	\$47,300	25	7
1 Allowance\$2,1002029 Landscaping: Refurbish1 Allowance\$2,1002029 Mailbox Cluster: ReplaceUnfunded, not Association responsibility2029 Roof: Cleaning37,400 Square Feet\$14,5003029 Roof: Replace/Repair37,400 Square Feet\$224,00025729 Side Sewers: Repair/ReplaceUnfunded due to unpredictable nature of component293429 Siding: Hardiplank, Replace79,900 Square Feet\$2,010,000503429 Siding: Repaint79,900 Square Feet\$252,00010129 Siding: Repair800 Square Feet\$21,00010129 Siding: Repair1 Allowance\$1,0505329 Siding Glass Doors: ReplaceUnfunded, not Association responsibility2029 Trees: Trimming1 Allowance\$1,0505329 Trees: Trimming1 Allowance\$2,1002029 Water Lines: Repair/ReplaceUnfunded due to unpredictable nature of component5329 Water Lines: Repair/ReplaceUnfunded due to unpredictable nature of component5329 Water Lines: Repair/ReplaceUnfunded not Association responsibility5329 Water Lines: Repair/ReplaceUnfunded not Association responsibility5329 Water Lines: Repair/ReplaceUnfunded, not Association responsibility5329 Windows: ReplaceUnfunded, not Association responsibility5329 Windows: R	29 Irrigation Controllers: Repair/Replace	3 Each	\$17,600	20	13
29 Mailbox Cluster: ReplaceUnfunded, not Association responsibility29 Plumbing SystemUnfunded, not Association responsibility29 Roof: Cleaning37,400 Square Feet\$14,5003029 Roof: Replace/Repair37,400 Square Feet\$224,00025729 Side Sewers: Repair/ReplaceUnfunded due to unpredictable nature of component729 Siding: Hardiplank, Replace79,900 Square Feet\$2,010,000503429 Siding: Repaint79,900 Square Feet\$2,201,0005010129 Siding: Repair800 Square Feet\$2,10010129 Siding: Repair800 Square Feet\$2,10010129 Siding Glass Doors: ReplaceUnfunded, not Association responsibility129 Stairs: Repair1 Allowance\$1,0505329 Trees: Trimming1 Allowance\$2,10020029 Trellis720 Square Feet\$7,56010529 Water Lines: Repair/ReplaceUnfunded due to unpredictable nature of component529 Windows: ReplaceUnfunded due to unpredictable nature of component529 Windows: ReplaceUnfunded due to unpredictable nature of component529 Windows: ReplaceUnfunded, not Association responsibility529 Windows: Replace	29 Irrigation System: Repair/Replace	1 Allowance	\$3,150	3	1
29 Plumbing System Unfunded, not Association responsibility 29 Roof: Cleaning 37,400 Square Feet \$14,500 3 0 29 Roof: Cleaning 37,400 Square Feet \$224,000 25 7 29 Side Sewers: Repair/Replace Unfunded due to unpredictable nature of component 7 29 Siding: Hardiplank, Replace 79,900 Square Feet \$2,010,000 50 34 29 Siding: Repaint 79,900 Square Feet \$252,000 10 1 29 Siding: Repair 800 Square Feet \$21,000 10 1 29 Siding Glass Doors: Replace Unfunded, not Association responsibility 1 1 29 Stairs: Repair 1 Allowance \$1,050 5 3 29 Trees: Trimming 1 Allowance \$2,100 2 0 29 Water Lines: Repair/Replace Unfunded due to unpredictable nature of component 5 3 29 Windows: Replace Unfunded, not Association responsibility 5 5 3 29 Windows: Replace Unfunded, not Association responsibility 5 5 29 Windows: Replace Unfunded, not Association responsibility 5 5	29 Landscaping: Refurbish	1 Allowance	\$2,100	2	0
29 Roof: Cleaning 37,400 Square Feet \$14,500 3 0 29 Roof: Replace/Repair 37,400 Square Feet \$224,000 25 7 29 Side Sewers: Repair/Replace Unfunded due to unpredictable nature of component 29 34 29 Siding: Hardiplank, Replace 79,900 Square Feet \$2,010,000 50 34 29 Siding: Repaint 79,900 Square Feet \$2,252,000 10 1 29 Siding: Repaint 800 Square Feet \$21,000 10 1 29 Siding Glass Doors: Replace Unfunded, not Association responsibility 1 1 29 Stairs: Repair 1 Allowance \$1,050 5 3 29 Trees: Trimming 1 Allowance \$2,100 2 0 29 Trellis 720 Square Feet \$7,560 10 5 29 Windows: Replace Unfunded due to unpredictable nature of component 5 5 29 Windows: Replace Unfunded, not Association responsibility 5 5 29 Windows: Replace Unfunded, not Association responsibility 5 5 29 Windows: Replace Unfunded, not Association responsibility 5	29 Mailbox Cluster: Replace	Unfunded, not Association respo	nsibility		
29 Roof: Replace/Repair37,400 Square Feet\$224,00025729 Side Sewers: Repair/ReplaceUnfunded due to unpredictable nature of component129 Siding: Hardiplank, Replace79,900 Square Feet\$2,010,000503429 Siding: Repaint79,900 Square Feet\$252,00010129 Siding: Repair800 Square Feet\$21,00010129 Siding Glass Doors: ReplaceUnfunded, not Association responsibility1129 Stairs: Repair1 Allowance\$1,0505329 Trees: Trimming1 Allowance\$2,1002029 Water Lines: Repair/ReplaceUnfunded due to unpredictable nature of component5329 Windows: ReplaceUnfunded, not Association responsibility5329 Windows: ReplaceUnfunded due to unpredictable nature of component5329 Windows: ReplaceUnfunded, not Association responsibility5329 Windows: ReplaceUnfunded due to unpredictable nature of component529 Windows: ReplaceUnfunded, not Association responsibility520 Yor ComponentYor ComponentYor Component20 Yor ComponentYor ComponentYor Component20	29 Plumbing System	Unfunded, not Association respo	nsibility		
29 Side Sewers: Repair/ReplaceUnfunded due to unpredictable nature of component29 Siding: Hardiplank, Replace79,900 Square Feet\$2,010,000503429 Siding: Repaint79,900 Square Feet\$252,00010129 Siding: Repaint800 Square Feet\$21,00010129 Siding: Repair800 Square Feet\$21,00010129 Siding Glass Doors: ReplaceUnfunded, not Association responsibility129 Stairs: Repair1 Allowance\$1,0505329 Trees: Trimming1 Allowance\$2,1002029 Trellis720 Square Feet\$7,56010529 Water Lines: Repair/ReplaceUnfunded due to unpredictable nature of component529 Windows: ReplaceUnfunded, not Association responsibility529 Windows: ReplaceUnfunded not Association responsibility529 Windows: ReplaceUnfunded fue to unpredictable nature of component529 Windows: ReplaceUnfunded, not Association responsibility529 Windows: ReplaceUnfunded fue to unpredictable nature of component529 Windows: ReplaceUnfunded fue to unpredictable nature of component5	29 Roof: Cleaning	37,400 Square Feet	\$14,500	3	0
29 Siding: Hardiplank, Replace79,900 Square Feet\$2,010,000503429 Siding: Repaint79,900 Square Feet\$2,52,00010129 Siding: Repair800 Square Feet\$21,00010129 Siding Glass Doors: ReplaceUnfunded, not Association responsibility1129 Stairs: Repair1 Allowance\$1,0505329 Trees: Trimming1 Allowance\$2,1002029 Trellis720 Square Feet\$7,56010529 Water Lines: Repair/ReplaceUnfunded due to unpredictable nature of component5529 Windows: ReplaceUnfunded, not Association responsibility5520 Siding Class ReplaceUnfunded fue to unpredictable nature of component529 Windows: ReplaceUnfunded, not Association responsibility5520 Siding Class ReplaceUnfunded fue to unpredictable nature of component529 Windows: ReplaceUnfunded, not Association responsibility5520 Siding Class ReplaceUnfunded, not Association responsibility5520 Siding Class ReplaceUnfunded, not Association responsibility5520 Siding Class ReplaceS\$5520 Siding Class ReplaceSS5520 Siding Class ReplaceSS5520 Siding Class ReplaceSSS520 Siding Class ReplaceSSS520 Siding Class ReplaceSS	29 Roof: Replace/Repair	37,400 Square Feet	\$224,000	25	7
29 Siding: Repaint79,900 Square Feet\$252,00010129 Siding: Repair800 Square Feet\$21,00010129 Siding Glass Doors: ReplaceUnfunded, not Association responsibility129 Stairs: Repair1 Allowance\$1,0505329 Trees: Trimming1 Allowance\$2,1002029 Trellis720 Square Feet\$7,56010529 Water Lines: Repair/ReplaceUnfunded due to unpredictable nature of component529 Windows: ReplaceUnfunded, not Association responsibility5Total Current Costs\$2,822,110\$2,822,110	29 Side Sewers: Repair/Replace	Unfunded due to unpredictable	nature of component		
29 Siding: Repair800 Square Feet\$21,00010129 Sliding Glass Doors: ReplaceUnfunded, not Association responsibility129 Stairs: Repair1 Allowance\$1,0505329 Trees: Trimming1 Allowance\$2,1002029 Trellis720 Square Feet\$7,56010529 Water Lines: Repair/ReplaceUnfunded due to unpredictable nature of component529 Windows: ReplaceUnfunded, not Association responsibility5Total Current Costs\$2,822,110	29 Siding: Hardiplank, Replace	79,900 Square Feet	\$2,010,000	50	34
29 Sliding Glass Doors: ReplaceUnfunded, not Association responsibility29 Stairs: Repair1 Allowance\$1,0505329 Trees: Trimming1 Allowance\$2,1002029 Trellis720 Square Feet\$7,56010529 Water Lines: Repair/ReplaceUnfunded due to unpredictable nature of component529 Windows: ReplaceUnfunded, not Association responsibility5Total Current Costs\$2,822,110	29 Siding: Repaint	79,900 Square Feet	\$252,000	10	1
29 Stairs: Repair1 Allowance\$1,0505329 Trees: Trimming1 Allowance\$2,1002029 Trellis720 Square Feet\$7,56010529 Water Lines: Repair/ReplaceUnfunded due to unpredictable nature of component529 Windows: ReplaceUnfunded, not Association responsibility5Total Current Costs\$2,822,110	29 Siding: Repair	800 Square Feet	\$21,000	10	1
29 Trees: Trimming1 Allowance\$2,1002029 Trellis720 Square Feet\$7,56010529 Water Lines: Repair/ReplaceUnfunded due to unpredictable nature of component529 Windows: ReplaceUnfunded, not Association responsibility5Total Current Costs\$2,822,110	29 Sliding Glass Doors: Replace	Unfunded, not Association respo	nsibility		
29 Trellis 720 Square Feet \$7,560 10 5 29 Water Lines: Repair/Replace Unfunded due to unpredictable nature of component 29 Windows: Replace Unfunded, not Association responsibility Total Current Costs	29 Stairs: Repair	1 Allowance	\$1,050	5	3
29 Water Lines: Repair/Replace Unfunded due to unpredictable nature of component 29 Windows: Replace Unfunded, not Association responsibility Total Current Costs \$2,822,110	29 Trees: Trimming	1 Allowance	\$2,100	2	0
29 Windows: Replace Unfunded, not Association responsibility Total Current Costs \$2,822,110	29 Trellis	720 Square Feet	\$7,560	10	5
Total Current Costs \$2,822,110	29 Water Lines: Repair/Replace	Unfunded due to unpredictable	nature of component		
	29 Windows: Replace	Unfunded, not Association respo	nsibility		
Total Funded Components 17		Total Current Costs	\$2,822,110		
		Total Funded Components	17		

Components without a UL are one-time expenses, not expecting to reoccur at this time. It is important to note that actual costs may vary significantly based on scope of work, actual conditions, hidden deterioration, vendor selection, etc. This component list is for budget planning purposes only.



2. Financial Analysis

We have created the financial projections and recommendations based on the component list in Table One and a projected reserve fund balance \$744,898. For your Association to be 100% funded there should be \$1,261,674 in your reserve account(s). Therefore, your Association is projected to be 59.00% funded.

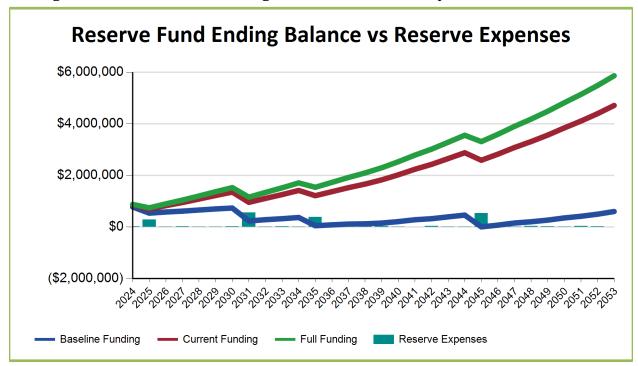
We recommend the Full Funding, which requires a monthly reserve contribution of \$11,950 with a 3.00 % increase in contributions each year for the next 30 years.

Currently the Association has monthly reserve contributions of \$10,108 and are projected to be sufficient over the next 30 years. The Baseline monthly reserve contribution requires \$3,530, with a 3.00 % increase in contributions each year for the next 30 years. The baseline funding plan is the lowest contribution amount calculated to prevent the Reserve Fund from dropping below a zero balance.

Reserve Fund Ending Balance vs Fully Funded Balance \$6,000,000 \$4,000,000 \$2,000,000 \$0 2042 2046 2043 2044 2045 2021 2048 2049 . 2050 ~200⁵0 2030 1. 2038 2040 2041 2031 2032 ·2034 , 100° 100 200 *1*09 202 Baseline Funding Current Funding ----- Full Funding _____ Fully Funded Balance

2.1 Figure 1 - Reserve Fund Ending Balance vs Fully Funded Balance





2.2 Figure 2 - Reserve Fund Ending Balance vs Reserve Expenses

፞ፚኇ፟ፙዄዄዄዀዀዀዀዀዀዀዀዀዀዀዀዀዀዀዀዀዀ



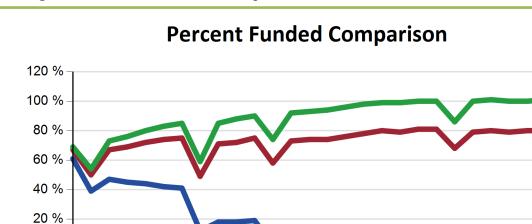
0 %

-20 %

2024

 20^{2}

Baseline Funding — Current Funding



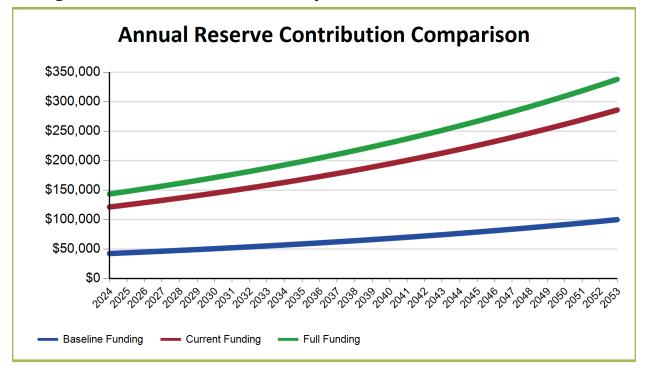
2035

Full Funding

2.3 Figure 3 - Percent Funded Comparison

2.4 Figure 4 – Reserve Contribution Comparison

૾ૺૢૢૢૢૢૢૢૢૢૢૢૢૢૢૢૢૢૢૢૢૢૢૢૢૺ



2.5.1 - 30 Year Reserve Fund Projection (Current Funding)

CEDC RE

Curren	t Funding Plan			-					
Year	Start Balance	Annual Reserve Contribution	Special Assessments	Additional Assessments Necessary Per Unit /Per Year	Interest Income	Reserve Expenses	Ending Balance	Fully Funded Balance	Ending Percent Funded
2024	\$744,898	\$121,296	\$0		\$5,493	\$20,800	\$850,887	\$1,261,674	67.44 %
2025	\$850,887	\$124,935	\$0		\$4,402	\$284,435	\$695,789	\$1,378,132	50.49 %
2026	\$695,789	\$128,683	\$0		\$5,290	\$4,456	\$825,306	\$1,229,541	67.12 %
2027	\$825,306	\$132,543	\$0		\$6,122	\$16,992	\$946,979	\$1,367,962	69.23 %
2028	\$946,979	\$136,520	\$0		\$7,049	\$8,273	\$1,082,275	\$1,500,807	72.11 %
2029	\$1,082,275	\$140,615	\$0		\$7,990	\$11,198	\$1,219,682	\$1,649,897	73.92 %
2030	\$1,219,682	\$144,834	\$0		\$8,888	\$22,330	\$1,351,074	\$1,803,824	74.90 %
2031	\$1,351,074	\$149,179	\$0		\$6,105	\$553,504	\$952,854	\$1,954,383	48.75 %
2032	\$952,854	\$153,654	\$0		\$7,161	\$6,650	\$1,107,019	\$1,565,931	70.69 %
2033	\$1,107,019	\$158,264	\$0		\$8,171	\$18,919	\$1,254,535	\$1,732,777	72.40 %
2034	\$1,254,535	\$163,012	\$0		\$9,263	\$12,699	\$1,414,111	\$1,895,792	74.59 %
2035	\$1,414,111	\$167,902	\$0		\$7,841	\$377,896	\$1,211,958	\$2,074,019	58.44 %
2036	\$1,211,958	\$172,939	\$0		\$8,902	\$26,662	\$1,367,137	\$1,885,475	72.51 %
2037	\$1,367,137	\$178,127	\$0		\$9,969	\$32,014	\$1,523,219	\$2,057,199	74.04 %
2038	\$1,523,219	\$183,471	\$0		\$10,915	\$55,662	\$1,661,943	\$2,232,841	74.43 %
2039	\$1,661,943	\$188,975	\$0		\$12,032	\$37,641	\$1,825,309	\$2,393,800	76.25 %
2040	\$1,825,309	\$194,644	\$0		\$13,376	\$11,795	\$2,021,534	\$2,582,691	78.27 %
2041	\$2,021,534	\$200,484	\$0		\$14,852	\$0	\$2,236,870	\$2,808,545	79.65 %
2042	\$2,236,870	\$206,498	\$0		\$16,145	\$33,623	\$2,425,890	\$3,058,138	79.33 %
2043	\$2,425,890	\$212,693	\$0		\$17,687	\$5,524	\$2,650,746	\$3,285,548	80.68 %
2044	\$2,650,746	\$219,074	\$0		\$19,242	\$11,379	\$2,877,683	\$3,553,832	80.97 %
2045	\$2,877,683	\$225,646	\$0		\$17,190	\$534,834	\$2,585,685	\$3,829,396	67.52 %
2046	\$2,585,685	\$232,416	\$0		\$18,815	\$14,084	\$2,822,832	\$3,579,487	78.86 %
2047	\$2,822,832	\$239,388	\$0		\$20,583	\$2,072	\$3,080,731	\$3,864,037	79.73 %
2048	\$3,080,731	\$246,570	\$0		\$22,162	\$38,014	\$3,311,449	\$4,175,245	79.31 %
2049	\$3,311,449	\$253,967	\$0		\$23,881	\$26,821	\$3,562,476	\$4,464,693	79.79 %
2050	\$3,562,476	\$261,586	\$0		\$25,789	\$9,058	\$3,840,793	\$4,780,453	80.34 %
2051	\$3,840,793	\$269,433	\$0		\$27,603	\$32,209	\$4,105,620	\$5,130,265	80.03 %
2052	\$4,105,620	\$277,516	\$0		\$29,576	\$19,219	\$4,393,493	\$5,473,197	80.27 %
2053	\$4,393,493	\$285,842	\$0		\$31,755	\$0	\$4,711,090	\$5,846,464	80.58 %



2.5.3 - 30 Year Reserve Fund Projection (Full Funding)

Full Funding		erve Fulla Fro	, <u> </u>					
Year	Start Balance	Annual Reserve Contribution	Special Assessments	Interest Income	Reserve Expenses	Ending Balance	Fully Funded Balance	Ending Percent Funded
2024	\$744,898	\$143,400	\$0	\$5,571	\$20,800	\$873,069	\$1,261,674	69.20 %
2025	\$873,069	\$147,702	\$0	\$4,637	\$284,435	\$740,973	\$1,378,132	53.77 %
2026	\$740,973	\$152,133	\$0	\$5,688	\$4,456	\$894,338	\$1,229,541	72.74 %
2027	\$894,338	\$156,697	\$0	\$6,690	\$16,992	\$1,040,733	\$1,367,962	76.08 %
2028	\$1,040,733	\$161,398	\$0	\$7,792	\$8,273	\$1,201,650	\$1,500,807	80.07 %
2029	\$1,201,650	\$166,240	\$0	\$8,915	\$11,198	\$1,365,607	\$1,649,897	82.77 %
2030	\$1,365,607	\$171,227	\$0	\$10,002	\$22,330	\$1,524,506	\$1,803,824	84.52 %
2031	\$1,524,506	\$176,364	\$0	\$7,414	\$553,504	\$1,154,780	\$1,954,383	59.09 %
2032	\$1,154,780	\$181,655	\$0	\$8,673	\$6,650	\$1,338,458	\$1,565,931	85.47 %
2033	\$1,338,458	\$187,104	\$0	\$9,892	\$18,919	\$1,516,535	\$1,732,777	87.52 %
2034	\$1,516,535	\$192,718	\$0	\$11,201	\$12,699	\$1,707,755	\$1,895,792	90.08 %
2035	\$1,707,755	\$198,499	\$0	\$10,004	\$377,896	\$1,538,362	\$2,074,019	74.17 %
2036	\$1,538,362	\$204,454	\$0	\$11,297	\$26,662	\$1,727,451	\$1,885,475	91.62 %
2037	\$1,727,451	\$210,588	\$0	\$12,605	\$32,014	\$1,918,630	\$2,057,199	93.26 %
2038	\$1,918,630	\$216,905	\$0	\$13,800	\$55,662	\$2,093,673	\$2,232,841	93.77 %
2039	\$2,093,673	\$223,413	\$0	\$15,174	\$37,641	\$2,294,619	\$2,393,800	95.86 %
2040	\$2,294,619	\$230,115	\$0	\$16,785	\$11,795	\$2,529,724	\$2,582,691	97.95 %
2041	\$2,529,724	\$237,018	\$0	\$18,538	\$0	\$2,785,280	\$2,808,545	99.17 %
2042	\$2,785,280	\$244,129	\$0	\$20,116	\$33,623	\$3,015,902	\$3,058,138	98.62 %
2043	\$3,015,902	\$251,453	\$0	\$21,953	\$5,524	\$3,283,784	\$3,285,548	99.95 %
2044	\$3,283,784	\$258,996	\$0	\$23,813	\$11,379	\$3,555,214	\$3,553,832	100.04 %
2045	\$3,555,214	\$266,766	\$0	\$22,076	\$534,834	\$3,309,222	\$3,829,396	86.42 %
2046	\$3,309,222	\$274,769	\$0	\$24,028	\$14,084	\$3,593,935	\$3,579,487	100.40 %
2047	\$3,593,935	\$283,012	\$0	\$26,134	\$2,072	\$3,901,009	\$3,864,037	100.96 %
2048	\$3,901,009	\$291,503	\$0	\$28,061	\$38,014	\$4,182,559	\$4,175,245	100.18 %
2049	\$4,182,559	\$300,248	\$0	\$30,141	\$26,821	\$4,486,127	\$4,464,693	100.48 %
2050	\$4,486,127	\$309,255	\$0	\$32,422	\$9,058	\$4,818,746	\$4,780,453	100.80 %
2051	\$4,818,746	\$318,533	\$0	\$34,621	\$32,209	\$5,139,691	\$5,130,265	100.18 %
2052	\$5,139,691	\$328,089	\$0	\$36,992	\$19,219	\$5,485,553	\$5,473,197	100.23 %
2053	\$5,485,553	\$337,931	\$0	\$39,582	\$0	\$5,863,066	\$5,846,464	100.28 %



2.5.2 - 30 Year Reserve Fund Projection (Baseline Funding)

Baseline Funding Plan

Year	Start Balance	Annual Reserve Contribution	Special Assessments	Interest Income	Reserve Expenses	Ending Balance	Fully Funded Balance	Ending Percent Funded
2024	\$744,898	\$42,360	\$0	\$5,217	\$20,800	\$771,675	\$1,261,674	61.16 %
2025	\$771,675	\$43,631	\$0	\$3 <i>,</i> 563	\$284,435	\$534,434	\$1,378,132	38.78 %
2026	\$534,434	\$44,940	\$0	\$3 <i>,</i> 867	\$4,456	\$578,785	\$1,229,541	47.07 %
2027	\$578,785	\$46,288	\$0	\$4,095	\$16,992	\$612,176	\$1,367,962	44.75 %
2028	\$612,176	\$47,677	\$0	\$4,394	\$8,273	\$655,974	\$1,500,807	43.71 %
2029	\$655,974	\$49,107	\$0	\$4,685	\$11,198	\$698,568	\$1,649,897	42.34 %
2030	\$698,568	\$50,580	\$0	\$4,911	\$22,330	\$731,729	\$1,803,824	40.57 %
2031	\$731,729	\$52,097	\$0	\$1,430	\$553,504	\$231,752	\$1,954,383	11.86 %
2032	\$231,752	\$53,660	\$0	\$1,764	\$6,650	\$280,526	\$1,565,931	17.91 %
2033	\$280,526	\$55,270	\$0	\$2 <i>,</i> 025	\$18,919	\$318,902	\$1,732,777	18.40 %
2034	\$318,902	\$56,928	\$0	\$2,343	\$12,699	\$365,474	\$1,895,792	19.28 %
2035	\$365,474	\$58,636	\$0	\$118	\$377,896	\$46,332	\$2,074,019	2.23 %
2036	\$46,332	\$60,395	\$0	\$349	\$26,662	\$80,414	\$1,885,475	4.26 %
2037	\$80,414	\$62,207	\$0	\$557	\$32,014	\$111,164	\$2,057,199	5.40 %
2038	\$111,164	\$64,073	\$0	\$613	\$55,662	\$120,188	\$2,232,841	5.38 %
2039	\$120,188	\$65,996	\$0	\$809	\$37,641	\$149,351	\$2,393,800	6.24 %
2040	\$149,351	\$67,975	\$0	\$1,201	\$11,795	\$206,732	\$2,582,691	8.00 %
2041	\$206,732	\$70,015	\$0	\$1,692	\$0	\$278,439	\$2,808,545	9.91 %
2042	\$278,439	\$72,115	\$0	\$1,966	\$33,623	\$318,897	\$3,058,138	10.43 %
2043	\$318,897	\$74,279	\$0	\$2 <i>,</i> 454	\$5,524	\$390,106	\$3,285,548	11.87 %
2044	\$390,106	\$76,507	\$0	\$2,919	\$11,379	\$458,153	\$3,553,832	12.89 %
2045	\$458,153	\$78,802	\$0	\$0	\$534,834	\$2,121	\$3,829,396	0.06 %
2046	\$2,121	\$81,166	\$0	\$200	\$14,084	\$69,403	\$3,579,487	1.94 %
2047	\$69,403	\$83,601	\$0	\$764	\$2,072	\$151,696	\$3,864,037	3.93 %
2048	\$151,696	\$86,109	\$0	\$1,097	\$38,014	\$200,888	\$4,175,245	4.81 %
2049	\$200,888	\$88,692	\$0	\$1,529	\$26,821	\$264,288	\$4,464,693	5.92 %
2050	\$264,288	\$91,353	\$0	\$2,106	\$9,058	\$348,689	\$4,780,453	7.29 %
2051	\$348,689	\$94,094	\$0	\$2,545	\$32,209	\$413,119	\$5,130,265	8.05 %
2052	\$413,119	\$96,917	\$0	\$3,097	\$19,219	\$493,914	\$5,473,197	9.02 %
2053	\$493,914	\$99,824	\$0	\$3,807	\$0	\$597,545	\$5,846,464	10.22 %



2.6 Funding Plan Cash Flow Projections

Full Funding Plan					
Year	2024	2025	2026	2027	2028
Percent Funded	69.20 %	53.77 %	72.74 %	76.08 %	80.07 %
Fully Funded Balance	\$1,261,674	\$1,378,132	\$1,229,541	\$1,367,962	\$1,500,807
Beginning Balance	\$744,898	\$873,069	\$740,973	\$894,338	\$1,040,733
Annual Contributions	\$143,400	\$147,702	\$152,133	\$156,697	\$161,398
Interest Earnings	\$5,571	\$4,637	\$5,688	\$6,690	\$7,792
Special Assessment	\$0	\$0	\$0	\$0	\$0
Reserve Expenses	\$20,800	\$284,435	\$4,456	\$16,992	\$8,273
Ending Balance	\$873,069	\$740,973	\$894,338	\$1,040,733	\$1,201,650

Expenses by Component & Year					
Components	2024	2025	2026	2027	2028
29 Concrete: Repairs	\$2,100	\$0	\$0	\$0	\$0
29 Decks, Composite, (Newer): Replace	\$0	\$0	\$0	\$0	\$0
29 Decks, Composite, (Older): Replace	\$0	\$0	\$0	\$0	\$0
29 Guardrail: Metal, Replace	\$0	\$0	\$0	\$0	\$0
29 Guardrail: Wood, Replace	\$0	\$0	\$0	\$0	\$0
29 Gutters & Downspouts: Replacement	\$0	\$0	\$0	\$0	\$0
29 Irrigation Controllers: Repair/Replace	\$0	\$0	\$0	\$0	\$0
29 Irrigation System: Repair/Replace	\$0	\$3,245	\$0	\$0	\$3,545
29 Landscaping: Refurbish	\$2,100	\$0	\$2,228	\$0	\$2,364
29 Roof: Cleaning	\$14,500	\$0	\$0	\$15,845	\$0
29 Roof: Replace/Repair	\$0	\$0	\$0	\$0	\$0
29 Siding: Hardiplank, Replace	\$0	\$0	\$0	\$0	\$0
29 Siding: Repaint	\$0	\$259,560	\$0	\$0	\$0
29 Siding: Repair	\$0	\$21,630	\$0	\$0	\$0
29 Stairs: Repair	\$0	\$0	\$0	\$1,147	\$0
29 Trees: Trimming	\$2,100	\$0	\$2,228	\$0	\$2,364
29 Trellis	\$0	\$0	\$0	\$0	\$0



Full Funding Plan					
Year	2029	2030	2031	2032	2033
Percent Funded	82.77 %	84.52 %	59.09 %	85.47 %	87.52 %
Fully Funded Balance	\$1,649,897	\$1,803,824	\$1,954,383	\$1,565,931	\$1,732,777
Beginning Balance	\$1,201,650	\$1,365,607	\$1,524,506	\$1,154,780	\$1,338,458
Annual Contributions	\$166,240	\$171,227	\$176,364	\$181,655	\$187,104
Interest Earnings	\$8,915	\$10,002	\$7,414	\$8,673	\$9,892
Special Assessment	\$0	\$0	\$0	\$0	\$0
Reserve Expenses	\$11,198	\$22,330	\$553,504	\$6,650	\$18,919
Ending Balance	\$1,365,607	\$1,524,506	\$1,154,780	\$1,338,458	\$1,516,535

Expenses by Component & Year					
Components	2029	2030	2031	2032	2033
29 Concrete: Repairs	\$2,434	\$0	\$0	\$0	\$0
29 Decks, Composite, (Newer): Replace	\$0	\$0	\$0	\$0	\$0
29 Decks, Composite, (Older): Replace	\$0	\$0	\$132,826	\$0	\$0
29 Guardrail: Metal, Replace	\$0	\$0	\$0	\$0	\$0
29 Guardrail: Wood, Replace	\$0	\$0	\$83,139	\$0	\$0
29 Gutters & Downspouts: Replacement	\$0	\$0	\$58,173	\$0	\$0
29 Irrigation Controllers: Repair/Replace	\$0	\$0	\$0	\$0	\$0
29 Irrigation System: Repair/Replace	\$0	\$0	\$3,874	\$0	\$0
29 Landscaping: Refurbish	\$0	\$2,508	\$0	\$2,660	\$0
29 Roof: Cleaning	\$0	\$17,314	\$0	\$0	\$18,919
29 Roof: Replace/Repair	\$0	\$0	\$275,492	\$0	\$0
29 Siding: Hardiplank, Replace	\$0	\$0	\$0	\$0	\$0
29 Siding: Repaint	\$0	\$0	\$0	\$0	\$0
29 Siding: Repair	\$0	\$0	\$0	\$0	\$0
29 Stairs: Repair	\$0	\$0	\$0	\$1,330	\$0
29 Trees: Trimming	\$0	\$2,508	\$0	\$2,660	\$0
29 Trellis	\$8,764	\$0	\$0	\$0	\$0



Full Funding Plan					
Year	2034	2035	2036	2037	2038
Percent Funded	90.08 %	74.17 %	91.62 %	93.26 %	93.77 %
Fully Funded Balance	\$1,895,792	\$2,074,019	\$1,885,475	\$2,057,199	\$2,232,841
Beginning Balance	\$1,516,535	\$1,707,755	\$1,538,362	\$1,727,451	\$1,918,630
Annual Contributions	\$192,718	\$198,499	\$204,454	\$210,588	\$216,905
Interest Earnings	\$11,201	\$10,004	\$11,297	\$12,605	\$13,800
Special Assessment	\$0	\$0	\$0	\$0	\$0
Reserve Expenses	\$12,699	\$377,896	\$26,662	\$32,014	\$55,662
Ending Balance	\$1,707,755	\$1,538,362	\$1,727,451	\$1,918,630	\$2,093,673

Expenses by Component & Year					
Components	2034	2035	2036	2037	2038
29 Concrete: Repairs	\$2,822	\$0	\$0	\$0	\$0
29 Decks, Composite, (Newer): Replace	\$0	\$0	\$0	\$0	\$49,310
29 Decks, Composite, (Older): Replace	\$0	\$0	\$0	\$0	\$0
29 Guardrail: Metal, Replace	\$0	\$0	\$0	\$0	\$0
29 Guardrail: Wood, Replace	\$0	\$0	\$0	\$0	\$0
29 Gutters & Downspouts: Replacement	\$0	\$0	\$0	\$0	\$0
29 Irrigation Controllers: Repair/Replace	\$0	\$0	\$0	\$25,846	\$0
29 Irrigation System: Repair/Replace	\$4,233	\$0	\$0	\$4,626	\$0
29 Landscaping: Refurbish	\$2,822	\$0	\$2,994	\$0	\$3,176
29 Roof: Cleaning	\$0	\$0	\$20,674	\$0	\$0
29 Roof: Replace/Repair	\$0	\$0	\$0	\$0	\$0
29 Siding: Hardiplank, Replace	\$0	\$0	\$0	\$0	\$0
29 Siding: Repaint	\$0	\$348,827	\$0	\$0	\$0
29 Siding: Repair	\$0	\$29,069	\$0	\$0	\$0
29 Stairs: Repair	\$0	\$0	\$0	\$1,542	\$0
29 Trees: Trimming	\$2,822	\$0	\$2,994	\$0	\$3,176
29 Trellis	\$0	\$0	\$0	\$0	\$0



Full Funding Plan					
Year	2039	2040	2041	2042	2043
Percent Funded	95.86 %	97.95 %	99.17 %	98.62 %	99.95 %
Fully Funded Balance	\$2,393,800	\$2,582,691	\$2,808,545	\$3,058,138	\$3,285,548
Beginning Balance	\$2,093,673	\$2,294,619	\$2,529,724	\$2,785,280	\$3,015,902
Annual Contributions	\$223,413	\$230,115	\$237,018	\$244,129	\$251,453
Interest Earnings	\$15,174	\$16,785	\$18,538	\$20,116	\$21,953
Special Assessment	\$0	\$0	\$0	\$0	\$0
Reserve Expenses	\$37,641	\$11,795	\$0	\$33,623	\$5,524
Ending Balance	\$2,294,619	\$2,529,724	\$2,785,280	\$3,015,902	\$3,283,784

Expenses by Component & Year					
Components	2039	2040	2041	2042	2043
29 Concrete: Repairs	\$3,272	\$0	\$0	\$0	\$0
29 Decks, Composite, (Newer): Replace	\$0	\$0	\$0	\$0	\$0
29 Decks, Composite, (Older): Replace	\$0	\$0	\$0	\$0	\$0
29 Guardrail: Metal, Replace	\$0	\$0	\$0	\$0	\$0
29 Guardrail: Wood, Replace	\$0	\$0	\$0	\$0	\$0
29 Gutters & Downspouts: Replacement	\$0	\$0	\$0	\$0	\$0
29 Irrigation Controllers: Repair/Replace	\$0	\$0	\$0	\$0	\$0
29 Irrigation System: Repair/Replace	\$0	\$5,055	\$0	\$0	\$5,524
29 Landscaping: Refurbish	\$0	\$3,370	\$0	\$3,575	\$0
29 Roof: Cleaning	\$22,591	\$0	\$0	\$24,685	\$0
29 Roof: Replace/Repair	\$0	\$0	\$0	\$0	\$0
29 Siding: Hardiplank, Replace	\$0	\$0	\$0	\$0	\$0
29 Siding: Repaint	\$0	\$0	\$0	\$0	\$0
29 Siding: Repair	\$0	\$0	\$0	\$0	\$0
29 Stairs: Repair	\$0	\$0	\$0	\$1,788	\$0
29 Trees: Trimming	\$0	\$3,370	\$0	\$3,575	\$0
29 Trellis	\$11,778	\$0	\$0	\$0	\$0



Full Funding Plan					
Year	2044	2045	2046	2047	2048
Percent Funded	100.04 %	86.42 %	100.40 %	100.96 %	100.18 %
Fully Funded Balance	\$3,553,832	\$3,829,396	\$3,579,487	\$3,864,037	\$4,175,245
Beginning Balance	\$3,283,784	\$3,555,214	\$3,309,222	\$3,593,935	\$3,901,009
Annual Contributions	\$258,996	\$266,766	\$274,769	\$283,012	\$291,503
Interest Earnings	\$23,813	\$22,076	\$24,028	\$26,134	\$28,061
Special Assessment	\$0	\$0	\$0	\$0	\$0
Reserve Expenses	\$11,379	\$534,834	\$14,084	\$2,072	\$38,014
Ending Balance	\$3,555,214	\$3,309,222	\$3,593,935	\$3,901,009	\$4,182,559

Expenses by Component & Year					
Components	2044	2045	2046	2047	2048
29 Concrete: Repairs	\$3,793	\$0	\$0	\$0	\$0
29 Decks, Composite, (Newer): Replace	\$0	\$0	\$0	\$0	\$0
29 Decks, Composite, (Older): Replace	\$0	\$0	\$0	\$0	\$0
29 Guardrail: Metal, Replace	\$0	\$0	\$0	\$0	\$0
29 Guardrail: Wood, Replace	\$0	\$0	\$0	\$0	\$0
29 Gutters & Downspouts: Replacement	\$0	\$0	\$0	\$0	\$0
29 Irrigation Controllers: Repair/Replace	\$0	\$0	\$0	\$0	\$0
29 Irrigation System: Repair/Replace	\$0	\$0	\$6,036	\$0	\$0
29 Landscaping: Refurbish	\$3,793	\$0	\$4,024	\$0	\$4,269
29 Roof: Cleaning	\$0	\$26,974	\$0	\$0	\$29,476
29 Roof: Replace/Repair	\$0	\$0	\$0	\$0	\$0
29 Siding: Hardiplank, Replace	\$0	\$0	\$0	\$0	\$0
29 Siding: Repaint	\$0	\$468,794	\$0	\$0	\$0
29 Siding: Repair	\$0	\$39,066	\$0	\$0	\$0
29 Stairs: Repair	\$0	\$0	\$0	\$2,072	\$0
29 Trees: Trimming	\$3,793	\$0	\$4,024	\$0	\$4,269
29 Trellis	\$0	\$0	\$0	\$0	\$0



Full Funding Plan					
Year	2049	2050	2051	2052	2053
Percent Funded	100.48	100.80	100.18	100.23	100.28
Fully Funded Balance	\$4,464,693	\$4,780,453	\$5,130,265	\$5,473,197	\$5,846,464
Beginning Balance	\$4,182,559	\$4,486,127	\$4,818,746	\$5,139,691	\$5,485,553
Annual Contributions	\$300,248	\$309,255	\$318,533	\$328,089	\$337,931
Interest Earnings	\$30,141	\$32,422	\$34,621	\$36,992	\$39,582
Special Assessment	\$0	\$0	\$0	\$0	\$0
Reserve Expenses	\$26,821	\$9,058	\$32,209	\$19,219	\$0
Ending Balance	\$4,486,127	\$4,818,746	\$5,139,691	\$5,485,553	\$5,863,066

Expenses by Component & Year					
Components	2049	2050	2051	2052	2053
29 Concrete: Repairs	\$4,397	\$0	\$0	\$0	\$0
29 Decks, Composite, (Newer): Replace	\$0	\$0	\$0	\$0	\$0
29 Decks, Composite, (Older): Replace	\$0	\$0	\$0	\$0	\$0
29 Guardrail: Metal, Replace	\$0	\$0	\$0	\$0	\$0
29 Guardrail: Wood, Replace	\$0	\$0	\$0	\$0	\$0
29 Gutters & Downspouts: Replacement	\$0	\$0	\$0	\$0	\$0
29 Irrigation Controllers: Repair/Replace	\$0	\$0	\$0	\$0	\$0
29 Irrigation System: Repair/Replace	\$6,595	\$0	\$0	\$7,207	\$0
29 Landscaping: Refurbish	\$0	\$4,529	\$0	\$4,805	\$0
29 Roof: Cleaning	\$0	\$0	\$32,209	\$0	\$0
29 Roof: Replace/Repair	\$0	\$0	\$0	\$0	\$0
29 Siding: Hardiplank, Replace	\$0	\$0	\$0	\$0	\$0
29 Siding: Repaint	\$0	\$0	\$0	\$0	\$0
29 Siding: Repair	\$0	\$0	\$0	\$0	\$0
29 Stairs: Repair	\$0	\$0	\$0	\$2,402	\$0
29 Trees: Trimming	\$0	\$4,529	\$0	\$4,805	\$0
29 Trellis	\$15,829	\$0	\$0	\$0	\$0



3. Physical Analysis

We completed a site visit as part of this reserve study on . Table 2 below shows all the components considered for funding and explains the basis of the funding decision.

3.1 Table 2: Component Funding Basis

Component	Condition	Funding Basis
29 Concrete Patios & Porches: Repairs	Good	Unfunded, no predictable expectation of expense
29 Concrete: Repairs	Assorted Condition	Funded for repair
29 Decks, Composite, (Newer): Replace	Unknown	Funded based on the typical life expectancy
29 Decks, Composite, (Older): Replace	Fair	Funded based on the typical life expectancy
29 Drain Lines: Clean & Inspect	Unknown	Unfunded, operating expense
29 Electrical	Unknown	Unfunded due to unpredictable nature of component
29 Fire Alarm: Replacement	Unknown	Unfunded, not Association responsibility
29 Fire Suppression System: Refurbish	Unknown	Unfunded, not Association responsibility
29 Garage Doors: Metal, Replace	Functional	Unfunded, not Association responsibility
29 Guardrail: Metal, Replace	Good	Funded based on the typical life expectancy
29 Guardrail: Wood, Replace	Good	Funded based on the typical life expectancy
29 Gutters & Downspouts: Replacement	Fair	Funded based on the typical life expectancy
29 Irrigation Controllers: Repair/Replace	Unknown	Funded based on the typical life expectancy
29 Irrigation System: Repair/Replace	Unknown	Funded for repair
29 Landscaping: Refurbish	Assorted Condition	Funded for repair
29 Mailbox Cluster: Replace	Good	Unfunded, not Association responsibility
29 Plumbing System	Unknown	Unfunded, not Association responsibility
29 Roof: Cleaning	Fair	Funded based on Association direction
29 Roof: Replace/Repair	Unknown	Funded based on the typical life expectancy
29 Side Sewers: Repair/Replace	Unknown	Unfunded due to unpredictable nature of component
29 Siding: Hardiplank, Replace	Good	Funded based on the typical life expectancy
29 Siding: Repaint	Functional	Funded based on the typical life expectancy
29 Siding: Repair	Good	Funded based on the typical life expectancy
29 Sliding Glass Doors: Replace	Functional	Unfunded, not Association responsibility
29 Stairs: Repair	Assorted Condition	Funded for repair
29 Trees: Trimming	Assorted Condition	Funded for repair
29 Trellis	Fair	Funded based on the typical life expectancy
29 Water Lines: Repair/Replace	Unknown	Unfunded due to unpredictable nature of component
29 Windows: Replace	Functional	Unfunded, not Association responsibility



3.2 Table 3: Component Metrics

Component	FFB	% FFB	Annual Cost	% Annual Cost
29 Concrete: Repairs	\$2,100	0.17%	\$420	0.43%
29 Decks, Composite, (Newer): Replace	\$14,344	1.14%	\$1,304	1.34%
29 Decks, Composite, (Older): Replace	\$77,760	6.16%	\$4,320	4.45%
29 Guardrail: Metal, Replace	\$3,402	0.27%	\$189	0.19%
29 Guardrail: Wood, Replace	\$48,672	3.86%	\$2,704	2.78%
29 Gutters & Downspouts: Replacement	\$34,056	2.70%	\$1,892	1.95%
29 Irrigation Controllers: Repair/Replace	\$6,160	0.49%	\$880	0.91%
29 Irrigation System: Repair/Replace	\$2,100	0.17%	\$1,050	1.08%
29 Landscaping: Refurbish	\$2,100	0.17%	\$1,050	1.08%
29 Roof: Cleaning	\$14,500	1.15%	\$4,833	4.98%
29 Roof: Replace/Repair	\$161,280	12.78%	\$8,960	9.23%
29 Siding: Hardiplank, Replace	\$643,200	50.98%	\$40,200	41.39%
29 Siding: Repaint	\$226,800	17.98%	\$25,200	25.95%
29 Siding: Repair	\$18,900	1.50%	\$2,100	2.16%
29 Stairs: Repair	\$420	0.03%	\$210	0.22%
29 Trees: Trimming	\$2,100	0.17%	\$1,050	1.08%
29 Trellis	\$3,780	0.30%	\$756	0.78%
Current Fully Funded Balance	\$1,261,674		\$97,118	Per Year
Current Reserve Fund Deficit/Surplus	(\$516,776)		\$8,093	Per Month

This table shows metric information regarding the influence each component has on the fully funded balance and contribution requirements.



3.3 Component Details

Site/Grounds - 29 Concrete Patios & Porches: Repairs

Condition:	Good		
Funding Basis:	Unfunded, no predictable expectation of expense		
Site/Grounds - 29 Concrete:	Repairs		
Quantity:	1 Allowance	UL:	5
Condition:	Assorted Condition	RUL:	0
Funding Basis:	Funded for repair	Current Cost:	\$2,100.00
Building Exterior - 29 Decks	, Composite, (Newer): Replac	ce	
Quantity:	660 Square Feet	UL:	25
Condition:	Unknown	RUL:	14
Funding Basis:	Funded based on the typical life expectancy	Current Cost:	\$32,600.00
Building Exterior - 29 Decks	, Composite, (Older): Replace	e	
Quantity:	2190 Square Feet	UL:	25
Condition:	Fair	RUL:	7
Funding Basis:	Funded based on the typical life expectancy	Current Cost:	\$108,000.00
Site/Grounds - 29 Drain Line	es: Clean & Inspect		
Condition:	Unknown		
Funding Basis:	Unfunded, operating expense		
Mechanical & Equipment - 2	29 Electrical		
Condition:	Unknown		
Eurodina Desis	Linformation data		

Funding Basis: Unfunded due to unpredictable nature of component

Mechanical & Equipment - 29 Fire Alarm: Replacement

Condition: Unknown

Funding Basis: Unfunded, not Association responsibility

Mechanical & Equipment - 29 Fire Suppression System: Refurbish

Condition: Unknown



Funding Basis:	Unfunded, not Association responsibility		
Building Exterior - 29 Garag	e Doors: Metal, Replace		
Condition:	Functional		
Funding Basis:	Unfunded, not Association responsibility		
Building Exterior - 29 Guard	rail: Metal, Replace		
Quantity:	100 Linear Feet	UL:	50
Condition:	Good	RUL:	32
Funding Basis:	Funded based on the typical life expectancy	Current Cost:	\$9,450.00
Building Exterior - 29 Guard	rail: Wood, Replace		
Quantity:	1170 Linear Feet	UL:	25
Condition:	Good	RUL:	7
Funding Basis:	Funded based on the typical life expectancy	Current Cost:	\$67,600.00
Building Exterior - 29 Gutte	rs & Downspouts: Replaceme	ent	
Quantity:	5000 Linear Feet	UL:	25
Condition:	Fair	RUL:	7
Funding Basis:	Funded based on the typical life expectancy	Current Cost:	\$47,300.00
Site/Grounds - 29 Irrigation	Controllers: Repair/Replace		
Quantity:	3 Each	UL:	20
Condition:	Unknown	RUL:	13
Funding Basis:	Funded based on the typical life expectancy	Current Cost:	\$17,600.00
Site/Grounds - 29 Irrigation	System: Repair/Replace		
Quantity:	1 Allowance	UL:	3
Condition:	Unknown	RUL:	1
Funding Basis:	Funded for repair	Current Cost:	\$3,150.00
Site/Grounds - 29 Landscap	ing: Refurbish		
Quantity:	1 Allowance	UL:	2
Condition:	Assorted Condition	RUL:	0
Funding Basis:	Funded for repair	Current Cost:	\$2,100.00

Building Exterior - 29 Mailbox Cluster: Replace

Condition: Good



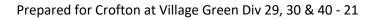
Funding Basis:	Unfunded, not Association

responsibility

Mechanical & Equipment - 29 Plumbing System

Unknown		
UTKITOWIT		
Unfunded, not Association responsibility		
Cleaning		
37400 Square Feet	UL: 3	
Fair	RUL: 0	
Funded based on Association direction	Current Cost: \$14,500.00	
Replace/Repair		
37400 Square Feet	UL: 25	
Unknown	RUL: 7	
Funded based on the typical life expectancy	Current Cost: \$224,000.00	
ers: Repair/Replace		
Unknown		
Unfunded due to unpredictable nature of component		
: Hardiplank, Replace		
79900 Square Feet	UL: 50	
Good	RUL: 34	
Funded based on the typical life expectancy	Current Cost: \$2,010,000.00	
: Repaint		
79900 Square Feet	UL: 10	
Functional	RUL: 1	
Funded based on the typical life expectancy	Current Cost: \$252,000.00	
: Repair		
800 Square Feet	UL: 10	
Good	RUL: 1	
Funded based on the	Current Cost: \$21,000.00	
	responsibility Cleaning 37400 Square Feet Fair Funded based on Association direction Replace/Repair 37400 Square Feet Unknown Funded based on the typical life expectancy Unknown Unfunded due to unpredictable nature of component Hardiplank, Replace 79900 Square Feet Good Funded based on the typical life expectancy Repaint 79900 Square Feet Functional Funded based on the typical life expectancy Repaint 300 Square Feet Soo Square Fee	responsibility Cleaning 37400 Square Feet UL: 3 Fair RUL: 0 Funded based on Association direction Replace/Repair 37400 Square Feet UL: 25 Unknown RUL: 7 Funded based on the typical life expectancy Unfunded due to unpredictable nature of component Hardiplank, Replace UL: 50 Good RUL: 34 Funded based on the typical life expectancy Replace Repair Repair Replace Repair Replace Repair Replace Repair Replace Repair Replace R

Quantity: 32 Each





Condition:	Functional		
Funding Basis:	Unfunded, not Association responsibility		
Building Exterior - 29 Stairs:	Repair		
Quantity:	1 Allowance	UL: 5	
Condition:	Assorted Condition	RUL: 3	
Funding Basis:	Funded for repair	Current Cost: \$1,050.00	
Site/Grounds - 29 Trees: Tri	mming		
Quantity:	1 Allowance	UL: 2	
Condition:	Assorted Condition	RUL: 0	
Funding Basis:	Funded for repair	Current Cost: \$2,100.00	
Site/Grounds - 29 Trellis			
Quantity:	720 Square Feet	UL: 10	
Condition:	Fair	RUL: 5	
Funding Basis:	Funded based on the typical life expectancy	Current Cost: \$7,560.00	
Site/Grounds - 29 Water Lines: Repair/Replace			
Condition:	Unknown		
Funding Basis:	Unfunded due to unpredictable nature of component		
Building Exterior - 29 Windows: Replace			
Quantity:	360 Each		
Condition:	Functional		
Europhia = Desta			

Funding Basis: Unfunded, not Association responsibility



4. How to Read Your Reserve Study

This reserve study is an important planning tool that contains long-term common area replacement and financial recommendations for your Association. In order to accomplish this, we provide you with critical information that should be considered when evaluating the current health of your reserve fund, future maintenance, repair and replacement expenses and reserve contribution rates to include within the regular unit owner assessments. With the use of this reserve study your Association will be better prepared for present and future expenses.

We have worked to identify your common area assets, called **components**, which have maintenance or replacement expenses that can be anticipated. Our recommendations should help to minimize deferred maintenance and special assessments, as well as maximize your property value.

Having properly funded reserves enables the Association to keep the common area assets in good condition. When potential buyers consider which association to purchase a home in, the overall condition of the association and reserve fund may be considered. Having good financials, maintenance, and curb appeal, all work together to increase your property value.

We know that your needs are different from the needs of others. Therefore, we have created this report specifically for your Association. When possible, we have had discussions with the Association Board of Directors, vendors and professional management to provide recommendations that will help you meet your Association's goals and objectives.

4.1 About Reserve Studies

By definition a reserve study is a budget planning tool. It identifies the current status of the reserve fund with a stable and equitable funding plan, to offset the anticipated future major common area expenditures. Plainly, a reserve study is a long term plan that indicates how much money needs to be set aside to pay for future expenses. The reserve study consists of two parts: the physical analysis and financial analysis.

The **physical analysis** identifies which components are appropriate for reserve funding and the current physical condition assessment of each asset; then indicates the life expectancy or useful life of the component as well as the life remaining or remaining useful life of each component. The physical analysis is concluded with the current cost to replace each component. The physical analysis information is used within the financial analysis. Therefore, it generally contains many recommendations and justifications regarding component repair, maintenance and replacement recommendations as well as cost and life cycles.

The **financial analysis** includes two results. First, it reveals the health of the reserve fund. This is completed by determining the current status of the reserve fund known as percent funded. The second result is the reserve contribution recommendation. Using the information contained within the physical analysis, the future expected expenses are analyzed and reviewed. Then multi-year funding plans are developed to meet various funding goals. The reserve contributions required to meet the funding goal desired is then presented and recommended to the Association.

4.2 Reserve Study Levels

• Level I: Full Reserve Study Funding Analysis and Plan. This is the most labor intensive reserve study, as it includes both a physical and financial analysis. The component inventory list and current component condition assessments with life and valuation estimates are determined from an on-site visual inspection. This information is used to conduct the financial analysis, which includes the current fund status and a recommended funding plan. A "Full Reserve Study" is recommended when a previous reserve study is not available, a substantial time has elapsed since the last study (7-10)



years), or there are concerns with an existing reserve study's component inventory or measurements.

- Level II: Update with Visual Site Inspection. This report updates both the physical analysis and financial analysis of an existing report. An on-site visual inspection is conducted to verify and/or make adjustments to the existing component list, condition assessments, useful life and component valuation estimates. The financial analysis is also updated, including the current fund status and recommended funding plan. A level II report is recommended at least every three years, before and after major projects and as required by state law.
- Level III: Update with No Visual Site Inspection. This report updates the financial analysis of an existing reserve study only. No on-site visual inspection is completed. An existing fund status and funding plan is updated using research conducted with board members, vendors, association managers and information contained within a prior reserve study. A level III report is recommended to review, adjust and verify that the existing funding plan is accurate and suitable for current economic conditions. A level III report is recommended at least annually.

4.3 Percent Funded

Percent funded is a way to measure the strength of the reserve fund. The Community Associations Institute (CAI) defines "Percent Funded" as "the ratio, at a particular point of time, of the actual (or projected) Reserve Balance to the Fully Funded Balance, expressed as a percentage." The **fully funded balance** is the total accrued depreciation or deterioration of the component(s). This balance is the cost of how much life has been used up. The fully funded balance is then used as an indicator against which the actual (or projected) reserve fund balance can be compared; known as percent funded.

For example, if an association were to replace interior carpeting in 10 years at an expense of \$10,000; then each year the cost of deterioration is 1/10th of the replacement cost. Therefore, each year \$1,000 of cost is accrued. In year 2, the fully funded balance would be \$2,000. In year 5, the cost of existing deterioration is \$5,000, and so on. To determine the percent funded, the FFB is compared to the reserve fund balance. To continue the above example, the association has \$2,000 in their reserve fund in year 2. The total accrued deterioration or FFB is \$2,000, therefore they are 100% funded. The association has saved 100% of the accrued deterioration or fully funded balance. If they have set aside only \$1,000, the association is 50% funded, having saved 50% of the existing deterioration or cost.

Using Percent Funded to Measure Strength

- **0-30% Funded is a "weak" status.** There is a lack of funds reserved toward the amount of accrued deterioration. Whenever an association has a weak status there is an increased possibility of requiring special assessments, loans or deferred maintenance.
- **31-69% Funded is a "fair" status.** There is a decreased chance of requiring special assessments or deferred maintenance, however, cash flow problems may very easily arise.
- **70-100% Funded is a "strong" status.** Associations in this range generally have financial stability. There are generally no cash flow issues, special assessments or deferred maintenance necessary.
- **100% Funded is known as "ideal."** The reserve fund balance equals the fully funded balance. This is "ideal" because funds are reserved as components are used. It is thought to be the most fair for members because they pay as they go, or they pay their share.

Use Caution When Using Percent Funded

Percent funded is a ratio and therefore does not convey the urgency that is often times required. There are two aspects that need to be considered when evaluating the urgency of the current situation, the time remaining before an expense is scheduled to occur, as well as the cost of the expense.



The first aspect that percent funded does not consider is the time remaining before the expense is to occur. Use the same carpet replacement example (\$10,000 carpet expense to be saved over 10 years). If, in year 5 they have only saved \$2,500 they are 50% funded (remember the total accrued deterioration or FFB would be \$5,000). To have the capital required to complete the project as scheduled in year 10 for \$10,000, they would need to save \$1,500 each year for the next 5 years.

Changing the time frames, if in year 10 they have set aside \$5,000, they would still be 50% funded (having saved 50% of the total accrued deterioration of \$10,000). However, they now need to attain \$5,000 of the required \$10,000 expense immediately rather than over a period of time.

These examples show that the percent funded ratio lacks the urgency that each association may have in attaining the rest of the financing.

Percent funded also does not consider the cost of the expense. Using the same 10 year cycle, changing the cost of the required expense from \$10,000 to a \$30,000 paint project, in year 5 the association is 50% funded by having set aside \$15,000. In this case, they must save \$3,000 each year, not \$1,500. If in year 10, they are 50% funded, they would need to save \$15,000 not \$5,000. Notice how the percent funded is the same, but the amount needed to meet the financial obligation is very different.

Percent funded is a very useful ratio, however, it must be placed in context. Remember to evaluate not only the percent funded but also the cash balance and size of the upcoming expenditures as well.

4.4 Reserve Funding Plans & Goals

To determine the contribution rate to the reserve fund, the association needs to determine their reserve fund goal. This may be based on a number of objectives and analysis' corresponding to the reserve fund. There are three different funding goals associations may choose based on their risk tolerance:

- **Baseline Funding Goal** This sets the reserve contribution amount as low as possible without the reserve fund dropping below a zero balance. This is the most risky method with the least contributed to the reserve fund. If an expense arrives early, or unexpected, there is a significant chance of needing a special assessment or loan.
- **Threshold Funding Goal** The goal of Threshold Funding is to set the reserve contribution amount to meet a specified goal. Common goals to achieve and maintain are 70 Percent Funded, to maintain a cash-balance of 15% of the prior year's expenses, or to maintain a minimum cash-balance of the prior year's reserve contribution amount.
- **Full Funding Goal** Sets the goal at being fully funded. This plan sets the reserve contribution amount to achieve a fully funded balance. Fully funded is achieved when the percent funded is 100%. It requires the largest contribution to the reserve fund of the three goals, but is also the least risky.

4.5 Reserve Contributions

There are three ways to contribute to your Reserve Account:

• **Regular Contributions:** If adequate regular contributions are not established the reserve fund will eventually be underfunded. An underfunded reserve account leads to deferred maintenance and potentially extensive repair. As already mentioned, the effects of deferred maintenance and extensive repair are significantly more than routine or preventative maintenance. Additionally, it is the most fair and equitable to the association members. If reserve contributions are not set properly, whether too high or low, the individuals who use the asset will not be paying for it. If the contributions are set too high, current owners are paying for what future owners should pay for.



Likewise, when contributions are set too low, future owners will pay for what current owners should have paid for. Having properly set reserve contributions is the most fair for everyone involved.

- **Special Assessments:** If the reserve fund is underfunded at the time an expense is required, the association is forced to hold a special assessment. Most often, this occurs when deferred maintenance catches up and the association is forced to deal with it. It is better to have a small monthly increase now rather than a very large and unexpected increase later.
- Loans: If the association members do not have the finances to contribute to a special assessment or the required repairs are too extensive and costly for a special assessment, a loan may be required. This not only requires a monthly increase in dues, but members are then paying for past as well as future expenses, rather than just future expenses. The future still needs to be anticipated and saved for.

4.6 Reserve Components

The components of a reserve study have significant impact on the accuracy of the report. If items are improperly included or excluded from the reserve study, then the projected expenses and subsequent required reserve contributions will likewise be affected. Before a component is included within the reserve study, it is evaluated and qualified using a nationally recognized four-part test:

- **Common Area:** The component must be association responsibility; limited common areas may be included.
- Limited Useful Life: The life of the component must be limited.
- **Predictable Life:** The limited life must be predictable.
- **Minimum Threshold Cost:** Generally greater than 1% of the annual operating budget or \$1,000 whichever is greater.

Repairs or replacements of components that are predicted to have an estimated remaining useful life exceeding this 30-year report period are generally not included. Items that are below the minimum threshold cost, or reoccur annually are generally included within the annual operating budget. Expenses that are necessitated by acts of nature, accidents or other occurrences that are more properly insured for, rather than reserved for, are also excluded.

Maintaining Components

There are three ways to manage capital reserve expenses:

- **Preventative Maintenance:** This is the most effective way to extend the useful life of components and save money in the long run, as it is a proactive maintaining of components. The cost of maintaining the condition and quality of a component is much less than repair or replacing the component to bring it back to a usable condition and may also prolong the life expectancy of an asset.
- **Deferred Maintenance:** This is deferring routine maintenance rather than completing maintenance as recommended. A common household example of this is deferring the oil changes in a vehicle. Deferred maintenance is likely the first indication of, and results in, having inadequate reserve funds. While in the short run the association is contributing less money, the effects of deferring maintenance and the costs associated with it are far greater than the cost of preventative maintenance.
- Extensive Repair or Replacement: This is when a component needs to have significant repair(s) completed or even replacement prior than anticipated. While not always, this is generally a result of deferred maintenance. The cost of significant repair or advanced replacement is not only expensive, it also decreases association morale through poor association management, poor curb appeal and out of commission assets.

4.7 Implementing Your Reserve Study

CEDC

- **Step 1 Understand:** The board of directors has the responsibility to lead the association, therefore, the first step is for the board to hold a meeting. This meeting should discuss the results of the reserve study in order for the Board to better understand the current position of the association and the upcoming reserve requirements of the association.
- **Step 2 Plan:** The board should then create a plan to determine how best to manage the association's common area assets and financial position. Using this reserve study as a guide, the board should make the adjustments required to meet the needs of the association and its members. This includes setting the reserve contribution amount.
- **Step 3 Communicate:** After the board has determined the best course of action, the plan needs to be communicated to the association members. This can be accomplished through the distribution of the results of this reserve study and/or through association meetings. This allows them to ask questions and understand the direction the association will be heading.
- Step 4 Update and Adjust: Reserve studies are a one-year document, and need to be updated and adjusted annually. We recommend additional collaboration with specialized professionals to provide the expertise and adjustments to this reserve study. Additionally, we recommend the board review and make minor adjustments of this plan before and after reserve projects throughout the year.

5. Supplemental Report Information

5.1 Definitions

COMPONENT: The individual line items in the Reserve Study developed or updated in the Physical Analysis. These elements form the building blocks for the Reserve Study. Components are defined as being:

- 1. Association responsibility
- 2. Having a limited Useful Life expectancy
- 3. Predictable Remaining Useful Life expectancies
- 4. Above a minimum threshold cost
- 5. As required by law

DEFICIT/SURPLUS: The Reserve Balance less the Fully Funded Balance.

FULLY FUNDED BALANCE (FFB): Equivalent to Total Accrued Depreciation. This represents the deteriorated or used portion of the component. This is calculated for each component, then summed together for a total FFB. FFB = Current Cost X Effective Age / Useful Life

PERCENT FUNDED: The ratio at a particular point of time of the actual (or projected) Reserve Balance to the Fully Funded Balance, expressed as a percentage.

PROJECTED RESERVE BALANCE: The anticipated reserve balance on the first day of the fiscal year for which this report has been prepared. This is based upon information provided and not audited.

REMAINING USEFUL LIFE (RUL): The estimated time, in years, that a reserve component can be expected to continue to serve its intended function.

REPLACEMENT COST: The cost of replacing, repairing, or restoring a Reserve Component to its original functional condition. The Current Replacement Cost would be the cost to replace, repair, or restore the component during that particular year.

USEFUL LIFE (UL): The estimated time, in years, that a reserve component can be expected to serve its intended function if properly constructed in its present application or installation.



5.2 Table 4 - RCW Required Information & Location

Delta De unite d'information			
RCW Required Information	Report Location		
(a) A reserve component list, including any reserve component that would cost more than one percent of the annual budget of the association, not including the reserve account, for major maintenance, repair, or replacement. If one of these reserve components is not included in the reserve study, the study should provide commentary explaining the basis for its exclusion. The study must also include quantities and estimates for the useful life of each reserve component, remaining useful life of each reserve component, and current major maintenance, repair, or replacement cost for each reserve component;	Table 1 Table 4		
(b) The date of the study and a statement that the study meets the requirements of this section;	Disclosure Page		
(c) The level of reserve study performed:	Cover Page		
(d) The association's reserve account balance;	Executive Summary		
(e) The percentage of the fully funded balance that the reserve account is funded;	Executive Summary Financial Summary		
(f) Special assessments already implemented or planned;	Executive Summary Financial Summary		
(g) Interest and inflation assumptions;	Executive Summary Financial Summary		
(h) Current reserve account contribution rate;	Executive Summary Financial Summary		
(i) Recommended reserve account contribution rate; a contribution rate for a full funding plan to achieve one hundred percent fully funded reserves by the end of the thirty-year study period, a baseline funding plan to maintain the reserve balance above zero throughout the thirty-year study period without special assessments, and a contribution rate recommended by the reserve study professional;	Executive Summary Financial Summary		
(j) Projected reserve account balance for thirty years and a funding plan to pay for projected costs from those reserves without reliance on future unplanned special assessments;	Spread Sheet of Reserve Expenses		
(k) Whether the reserve study was prepared with the assistance of a reserve study professional.	Executive Summary		
(3) A reserve study shall include the following disclosure: "This reserve study should be reviewed carefully. It may not include all common and limited common element components that will require major maintenance, repair, or replacement in future years, and may not include regular contributions to a reserve account for the cost of such maintenance, repair, or replacement. The failure to include a component in a reserve study, or to provide contributions to a reserve account for a component, may, under some circumstances, require you to pay on demand as a special assessment your share of common expenses for the cost of major maintenance, repair, or replacement of a reserve component."	Disclosure Page		



5.3 Reserve Study Disclosure

This document is the sole opinion of CEDCORE, LLC and has been provided pursuant to an agreement containing restrictions on its use. No part of this document may be copied or distributed, in any form or by any means, nor disclosed to third parties without the expressed written permission of CEDCORE. The client shall have the right to reproduce and distribute copies of this report, or the information contained within, as may be required for compliance with all applicable regulations.

This reserve study and the parameters under which it has been completed are based upon information provided to us in part by representatives of the association, its contractors, assorted vendors, specialists and independent contractors. The site visit is a limited scope visual observation of the surface condition of identified and exposed components. Hidden systems including but not limited to mechanical, electrical, structural, plumbing, storm water, sewer, water supply, foundations, etc. are beyond the scope of a reserve study. No destructive testing was undertaken, nor does this study purport to address any latent and/or patent defects or life expectancies which are abnormally short due to either improper design and/or installation or due to subsequent improper maintenance. It is assumed that all components are to be reasonably maintained for the remainder of their life expectancy.

Various construction pricing and scheduling manuals may be used as well as costs and life expectancies obtained from numerous vendors, vendor catalogues, actual quotations or historical costs, and our own experience in the field of Reserve Study preparation.

It has been assumed, unless otherwise noted in this report, that all assets have been designed and constructed properly and that each estimated Useful Life will approximate that of the norm per industry standards and/or manufacturer's specifications. In some cases, estimates may have been used on assets, which have an indeterminable but potential liability to the association. The decision for the inclusion of these as well as all assets considered is left to the client.

We recommend that your Reserve Study be updated on an annual basis due to fluctuating interest rates, inflationary changes, and the unpredictable nature of the useful life and cost of many of the assets under consideration.

This Reserve Study is provided as an aid for planning purposes and not as an accounting tool. Since it deals with events yet to take place, there is no assurance that the results enumerated within it will, in fact, occur as described. Additionally, other unanticipated expenses may arise that are not included within this reserve study. This reserve study should be reviewed carefully. It may not include all common and limited common element components that will require major maintenance, repair, or replacement in future years, and may not include regular contributions to a reserve account for the cost of such maintenance, repair, or replacement. The failure to include a component in a reserve study, or to provide contributions to a reserve account for a component, may, under some circumstances, require the association to (1) defer major maintenance, repair, or replacement, or replacement, or replacement so the cost of major maintenance, repair, or replacement. This Reserve contributions, (3) borrow funds to pay for major maintenance, repair, or replacement, or (4) impose special assessments for the cost of major maintenance, repair, or replacement. This Reserve Study was prepared by or under the direct supervision of a Reserve Study Professional following National Reserve Study Standards and complies with RCW 64.34.382 and 64.90.550. The Reserve Study Professional is independent from the Association, and has no other involvement with the Association which would result in actual or perceived conflicts of interest. This Reserve Study needs to be updated annually as well as when any new material information is obtained.



P.O. Box 1208 Spanaway, WA 98387 253-292-2125 www.cedcore.com